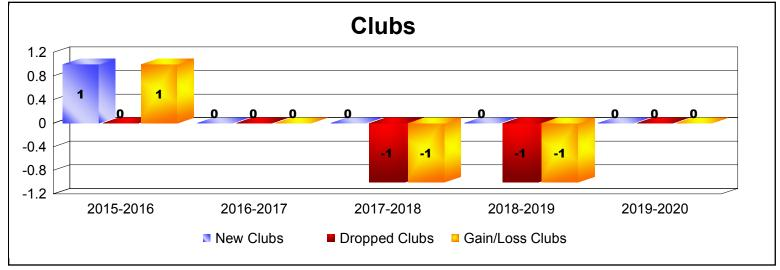
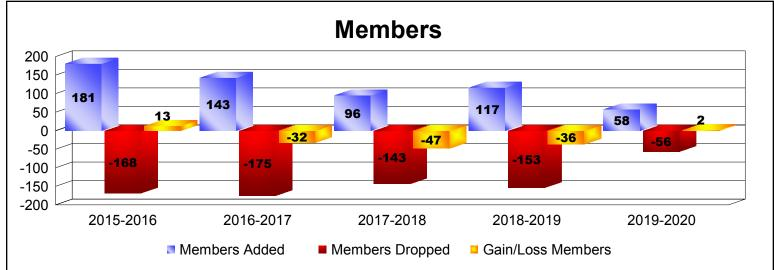
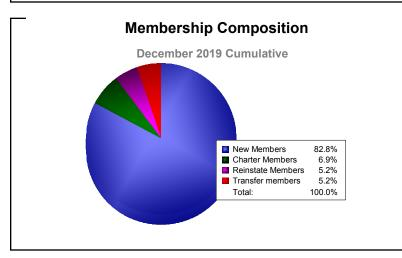
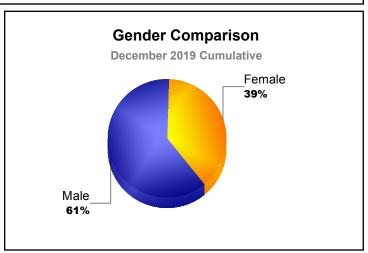
District 20 O As of December 2019 Cumulative

Year	New Clubs	Dropped Clubs	Gain/ Loss Clubs	New Members	Charter Members	Reinstate Members	Transfer Members	Total Member Added	Total Members Dropped	Gain/ Loss Members
2015-2016	1	0	1	131	32	13	5	181	-168	13
2016-2017	0	0	0	117	0	19	7	143	-175	-32
2017-2018	0	-1	-1	91	0	4	1	96	-143	-47
2018-2019	0	-1	-1	101	4	9	3	117	-153	-36
2019-2020	0	0	0	48	4	3	3	58	-56	2
Average	0	0	0	98	8	10	4	119	-139	-20









MBR0065 Page 1 of 1 1/6/2020 4:31:39AM